



JOHNS!

Up to RM500 Touch 'n Go eWallet





UP TO **RM500** Touch 'n Go eWallet

Get up to RM500 Touch 'n Go eWallet credits with purchase of selected Toshiba products.

HOW TO PARTICIPATE Purchase Period: 1 Mar 2025 - 30 Apr 2025 Redemption Period: 1 Mar 2025 - 10 May 2025





PURCHASE Selected Toshiba Home Appliances



FILL IN The details & upload proof of purchase

Step 3

Category	Model	TnG eWallet (RM)	c
Refrigerators	GR-RF695WI-PGY(67)	500	
	GR-RF690WI-PGY(67)	500	
	GR-RF665WIA-PGY(22)	200	
	GR-RF677WI-PGY(22)	150	
	GR-RF611WI-PGY(22)	100	V
	GR-RF608WI-PMY(06)	100	
	GR-RS755WIA-PGY(22)	150	
	GR-RS780WI-PGY(22)	100	
	GR-RS780WI-PMY(06)	100	
	GR-RS696WI-PMY(06)	100	
	GR-RS600WI-PMY(37)	100	
	GR-RS602WI-PMY(49)	100	Sr
	GR-RT835WE-PGY(GG)	100	A
	GR-RT835WE-PGY(XK)	100	
	GR-RT835WE-PMY(58)	80	
	GR-RT735WE-PGY(XK)	80	M
	GR-RT624WE-PMY(37)	50	
	GR-RT624WE-PMY(06)	50	
	GR-RT624WE-PGY(22)	50	
	GR-RT559WE-PMY(37)	50	
	GR-RT559WE-PMY(06)	50	
Washers & Dryers	AW-T08DUH2000QM(MG)	100	
	AW-T08DUH1800MM(MG)	100	Di
	AW-T08DU1600LM(MK)	50	
	AW-T08DU1400LM(MK)	50	
	AW-DUM1800MM(SG)	50	
	AW-DUM1600LM(SG)	50	
	AW-DG1700WM(SS)	50	
	AW-DUM1500LM(SG)	30	
	AW-DUM1400LM(SG)	30	
	TWD-T25BZU115MWM(MG)	150	
	TWD-T21BU115UWM(MG)	100	
	TWD-BM135GF4M(SK)	100	

Category	Model	TnG eWallet (RM)
Washers & Dryers	TWD-T21BU95UWM(MG)	70
	TW-T25BZU105MWM(MG)	130
	TW-T25BZU115MWM(MG)	100
	TW-T21BU115UWM(MG)	50
	TW-T21BU105UWM(MG)	50
	TW-T37BZP115MWM(WT) TD-T37BS90HWM(WT)	500
	TD-T25BS110HWM(MG)	100
	TD-BK110GHM(SK)	100
	TD-BK100GHM(SK)	50
Small Home Appliances	RC-18ISPMY	50
	RC-10IRPMY	30
	RC-18IX1TMY(N)	30
	RC-10IX1TMY(N)	30
	F-DSC80XMY(W)	30
	MS5-STR30SFZ(BK)	150
	MS3-STQ20SE(BK)	100
Microwaves & Ovens	MW2-AC26TF(BK)	30
	MW3-SAC24SF(BK)	30
	ER-SGS34(K)MY	30
	DW-15F6(G)-MY	200
	DW-14F2(BS)-MY	200
Dishwashers	DW-14F1(S)-MY	150
	DW-08T3(S)-MY	100
	DW-08T1(S)-MY	50
	TWH-45EMC1PMY(K)-RS	50
	TWH-45EMCPMY(K)	50
Water Heaters	TWH-45EMCPMY-S-RS	50
	TWH-45MCPMY-S-WS	50
	DSK38ES3MB-RS	30
	TWH-38EXPMY(G)-RS	30
	TWH-38MSPMY(K)-RS	30

JAPANDI T37 Washer & Dryer Pair





TOSHIBA



JAPANDI STYLE AESTHETICS Perfectly adapts to various

space styles The integrated flat design seamlessly blends into various spaces. Whether placed side by side or stacked, it can be flexibly installed, freeing up living space and make the home environment more harmonious and aesthetically pleasing.

JAPAN QUALITY Takumi wood-grain panel & weather-resistant materials

10-layer skin-like carved panel

Using wood grain skin-feel technology, it provides a natural touch while offering anti-glare, scratch-resistant, and stain-resistant features.

Anti-rust & anti-yellowing The body features a composite structure, with carefully selected PCM steel plates and imported Japanese coatings. This effectively blocks ultraviolet rays and moisture, providing rust and yellowing resistance, ensuring long-lasting use as if new.







WASHER TW-T37BZP115MWM(WT) • Al Smart • GreatWave • Color Alive • Origin Inverter



GREATSTEAM 99.99%* sanitization

High temperature vaporizes water and generates hot steam that rises up to fill the whole drum space and contacts every corner of the clothes. Hot steam penetrates deep into the fibers and thoroughly saturates fabrics.



SENSEDOSETM One fill for multiple washes

TOSHIBA patented SENSEDOSE[™] technology provides accurate and automatic detergent dosing to improve cleaning performance and avoid residues and waste.



HYGIENE CARE All-round protection for washing environment

Ag+ sanitization

- Drum clean
- Anti-bacteria gasket
- Door spray



AROMA+ 200%* extra fragrance One click to lock scents and freshness. Thanks to TOSHIBA's great washing technology, stains are thoroughly removed and fragrance can be better activated.



DRYER TD-T37BS90HWM(WT) • 6-Layer Lint Filter • Hassle-Free Drying • Easy to fit • Easy to operate



HEAT PUMP SYSTEM Gently dry clothes at the ideal temperature

Garment shrinkage and damage are common concerns when using a dryer, especially for delicate garments. TOSHIBA's heat pump gentle drying technology keeps clothes at low temperatures, effectively preventing over-drying and helping maintain the original softness and comfort of garments.



DUAL INVERTER Ultimate performance and drying experience TOSHIBA's inverter compressor and motor adjust the drying speed and frequency to precisely control the temperature, creating ideal drying conditions for your clothes. This not only enhances drying performance but also better protects your garments during the drying process.



HYGIENE CARE Keeps daily clothes safe & hygienic effortlessly

It is crucial to keep the daily items we use clean and safe in order to protect ourselves. Hygiene sanitization with UV light can effectively eliminate bacteria and other invisible threats that may lurk deep within the fibers, providing maximum protection for the family.



LUXE ARE Waterless clothes care expert

Equipped with an independent steam generation device, it generates powerful small molecular steam, which can quickly penetrate deep into clothing fibers at 360°. With one click, you can start professional drying care and easily care for waterless clothes at home.

Deep Clean Matters

WASHER DRYER



TOSHIBA

Redemption is based on a first-come, first-served basis for models listed in this promotional leaflet, while stocks last. All submissions must be made through the campaign page with complete documents. Terms and conditions apply.

Co., Ltd.

FRONT LOAD WASHER







deep cleaning washing performance and long-lasting freshness.

Ultra Fine Bubble technology ensures

ULTRA FINE BUBBLE

GREATWAVES[™] 2.0

Efficient & effective cleaning 73%* Energy saving 14%* Time saving 6%* Water Saving

*Tested by TÜV SÜD Certification and Testing (China) Co., Ltd.



GREATSTEAM 99.99%* sanitization *Tested by CVC Testing Technology Co., Ltd.





RM1,999





Also available: TW-T25BZU105MWM(MG) 9.5KG RM3,499

> RM130 Teuch NGO



TW-BL115A2M(SS) Ultra Fine Bubble The GREATWAVES™ IoT TSmartLife Control

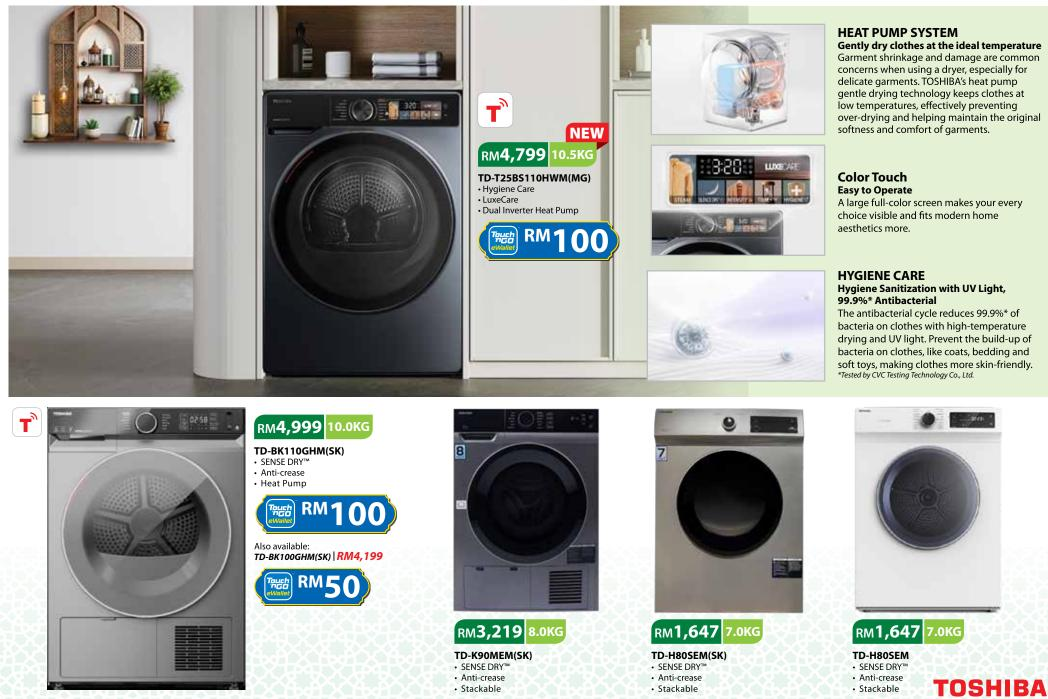


RM2,728 8.5KG

TW-BH95S2M(WK) The GREATWAVES™ Real INVERTER™

Also available: TW-BH85S2M(WK) 7.5 KG RM2,193

DRYER



TOP LOAD WASHER



JAPANDi STYLE



VEGETABLES Stable, even and optimal humidity. Making ice faster and effective.



Origin Fresh Matters



SIDE BY SIDE



TWO DOOR



RM1,499 220L

GR-RT230WE-PMY(SS)

- PureBIO
- Multi-air Flow
- Origin Inverter

Also available:

GR-RT230WE-PMY(UK) RM1,599



RM1,799 270L

GR-RT300WE-PMY(UK)



RM**1,999** 310L

GR-RT320WE-PMY(UK) • PureBIO

- Multi-air Flow
- Origin Inverter

Also available: GR-RT320WE-PMY(SS) RM1,899

RM**2,512** 360L

GR-RT416WE-PMY

AirFALL Cooling

Origin Inverter

PureBIO



GR-RT412WE-PMY

- PureBIOMulti-air Flow
- Origin Inverter



PureBIO

Multi-air Flow

Origin Inverter

RM2,728 400L

- GR-RT466WE-PMY
- GR-RT468WE-PMY
 PureBIO
 - AirFALL Cooling
 - Origin Inverter

ONE DOOR



Redemption is based on a first-come, first-served basis for models listed in this promotional leaflet, while stocks last. All submissions must be made through the campaign page with complete documents. Terms and conditions apply.

Origin Inverter
 Also available:
 GR-RT300WE-PMY(DS) RM1,699

PureBIO

Multi-air Flow

CHEST FREEZER



By heating exchanging surface with high efficiency. More

energy conservation, quick freezing, uniform freezing, and

TOSHIBA

fresh nutrition.

degree. Fruits, vegetables, fish and meat etc., satisfy ~ 10°C. storage standards for different food.

Deliciousness Matters

STEAM OVEN



device.

T

WARRANTY

10-IN-1 FUNCTION Easy to use with various function programs.

Versatile cooking matters.

MICROWAVE OVEN



MM2-MM20PF(BK)

EaseMax Clean Cavity

• 255mm Bigger Turntable

5 Power Levels

MWP-MM20P(WH)

Weight & Time Defrost

35mins Cooking Time

• 5 Power Levels

ER-SM20(W)MY

Weight & Time Defrost

35mins Cooking Time

TOSHIBA

5 Power Levels

5 Power Levels
 8 Auto Cooking Menus

MW2-MM24PF(BK)

Weight & Time Defrost

35mins Cooking Time

5 Power Levels

35mins Cooking Time

MM2-EM25PF(BK)

Redemption is based on a first-come, first-served basis for models listed in this promotional leaflet, while stocks last. All submissions must be made through the campaign page with complete documents. Terms and conditions apply.

MW2-MM21PF(BK)

Weight & Time Defrost

35mins Cooking Time

5 Power Levels

IH LOW SUGAR RICE COOKER



POWERFUL INDUCTION HEATING

Induction heating (IH) comes with magnetic power that heat the internal pot itself in the high temperature. The whole pot is heated evenly and quickly to delivers fluffy and tasty rice.

SUGAR-REMOVING BASKET The basket isolated the unhealthy digestive starch from rice into the water at the precise temperature while still retaining nutrients.

OPTIMAL SIMMERING PROCESS

The process provides the precise temperature and time under 300 pa micro-pressure. The rice is properly cooked to increase the amount of resistant starch (RS), which is not digestible in our bodies so it is not converted into fat or sugar.

3MM 7-LAYER INNER Super thick with 7-layer inner pot transfers the heat evenly to deliver the fluffy and tasty rice.

* Subjected to type of rices

3mm Binchotan Coated Powerful Induction Heating 8 Pre-programmed Menu





BINCHO DIGITAL RICE COOKER



RM**499** 1.8L

RC-18DSUMY(H)

- 3.5mm Non-Stick Binchotan Inner Pot
- 3D Heating For Even Heating And Rapid Cooking • 8 Pre-Programmed Menu
- For Versatility



RM**452** 1.8L RC-18DR1NMY

′ RM**429** 1.0L

RC-10DR1TMY(N) 3.3mm Non-Stick Binchotan

- Inner Pot
- 11 Auto Menus
- Top & Bottom Heating



RM452 1.8L RC-18DR1TMY(S)

′ RM**429** 1.0L

- RC-10DR1TMY(S) 3.3mm Non-Stick Binchotan Inner Pot
- 11 Modes
- Top & Bottom Heating

HONATSUKAMA **DIGITAL RICE COOKER**

RM**401** 1.8L

RC-18DH1NMY

RM**298** 1.0L

- RC-10DH1NMY • 2.2mm 5-layer Non-Stick Pot
- 11 Modes
- 30 Mins Quick Cook

DIGITAL **RICE COOKER**





- RC-18NMFIM
- 4.0mm Non-Stick Inner Pot
- 10 Modes
- Top & Bottom Heating

JAR RICE COOKER



RM250 1.8L

- RC-18JR1NMY • 1.7mm Non-Stick Inner Pot
- Bi-directional Heating
- Detachable Inner Lid
- Vapour Holder



 Non-Stick Inner Pot Vapour Holder Detachable Inner Lid









RC-T10CEMY(GD) Non-Stick Inner Pot One Button to Start Work Inner Potalloy Aluminum Super Reinforced

RM145	1.8L	
RC-T18CEMY	(GY)	
RM134	1.0L	
RC-T10CEMY(GY)		

- Non-Stick Inner Pot One Button to Start Work Inner Potalloy Aluminum
- Super Reinforced






Cool Touch & Tasty Matters

KETTLE





316 Stainless Steel Interior Conforming to the JIS Japanese stainless steel standard, with a 0 coating, achieving stronger corrosion resistance and oxidation resistance.



One-Button To Lock The Hot Water One-button design on the lid prevents water leakage, ensuring that even if the kettle is tilted, it will not cause burns.



Insulation And Preservation It keep boiled water warm for up to 5 hours, maintaining around 50°C.



AIR FRYER



TOSHIBA OTHERS ±1°C



RAPID AIR CIRCULATION FOR PERFECT EVEN HEATING



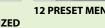
7.4L BIG CAPACITY


PRECISE TEMPERATURE STABLIZATION FOR CONTROLLABLE RESULTS



MENU-IQ PROGRAM: EXPERIENCE REVOLUTIONIZED COOKING IN EVERY BITE











Precision Matters

BLENDER







- 700W
- Jigsaw 6-point Blade
- Touchscreen Control
- With Tritan Jar, Grinder
- & Food Processor



BL-70PR2NMY

- 700W
- Jigsaw 6-point Blade
- Ice Crush
- With Grinder, Food Processor & Juice Filter



- **BL-70PR1NMY** • 700W
- Jigsaw 6-point Blade
- Ice Crush
- With Grinder



RM229 1.5L

BL-60PH3TMY(H)

- 600W
- 2-speed Knob Control
- Pulse / Ice Crush
- With Double Jug & Grinder



BL-60PH2TMY(H)

• 600W

Detachable Blade

- 2-speed Knob Control Pulse / Ice Crush
- Pulse / Ice Crush

2-speed Knob Control

BL-60PHNMY

1.5

With Grinder

• 600W





Comfortable Matters

CIRCULATING FAN

WARRANTY



Circulating Air Mode Applicable throughout the year, with air conditioning use, improve the cooling effect



Double Motor With Double Blades



F-DSC80XMY(W) **Negative Ion Purification** Long Blowing Distance

Double DC Motor With Double Blades

RM699

NEW


0

õ

 Negative Ion Purification Quiet Opertion As Low As 25db **STAND FAN**

On/Off Timer Up To 7.5hrs

Remote Control



3-Speed Levels

• 2-hour Timer

- 16 Inch (5 Blades) • Dual Channel Air Fan Guard
 - Powerful Motor
 - Blowing Distance Up To 11m





DISHWASHER



RM**3,089**

DW-14F1(S)-MY • HI-TEMP Hygiene Cycle

Soil-Sensing Auto Cycle

RM 1

Anti Bacterial Filter

RM**1,740**

DW-08T1(S)-MY

Anti Bacterial Filter

• HI-TEMP Hygiene Cycle

Compact Body Easy Installation

8 Place Setting

TOSHIBA

Safety Matters

WATER HEATER



Comfort Drink Matters

WATER PURIFIER



done at home on your own.

UV light is placed on the top of tank to cover the whole water tank. * Test institute: GUANG ZHOU INSTITUTE OF MICROBIOLOGY GROUP CO., LTD. Test No.: SZ20242668E

rinse, flush way sediment, bacteria, odor in the waterway. It can effectively 99.99%* inhibition the bacteria and keep the internal environment clean in hassle-free. * Test institute: GUANG ZHOU INSTITUTE OF MICROBIOLOGY GROUP CO., LTD. Test No.: SZ20242668E

gifts will be delivered upon installation.



THE FUTURE RESIDES WITHIN OUR DAILY LIVES

In applying advanced technology to create reliable home appliances, Toshiba Lifestyle cares to fulfil contentment, as we shape the future.

It's not just about what we make, but why we make it.

#DetailsMatter

TOSHIBA

Takashi Sorimachi 反町隆史 Brand Ambassadoi

TOSHIBA SALES AND SERVICES SDN BHD (32538-D) Careline: 1-300-88-7899 Website: www.toshiba-lifestyle.com/my

F 💿 🛃 姬 🕟 ToshibaLifestyleMalaysia



Website







Customer Service & Reward Status Check WhatsApp (Available 9am - 5pm, except Sat, Sun & Public Holiday)